Service Data

Vickers[®]

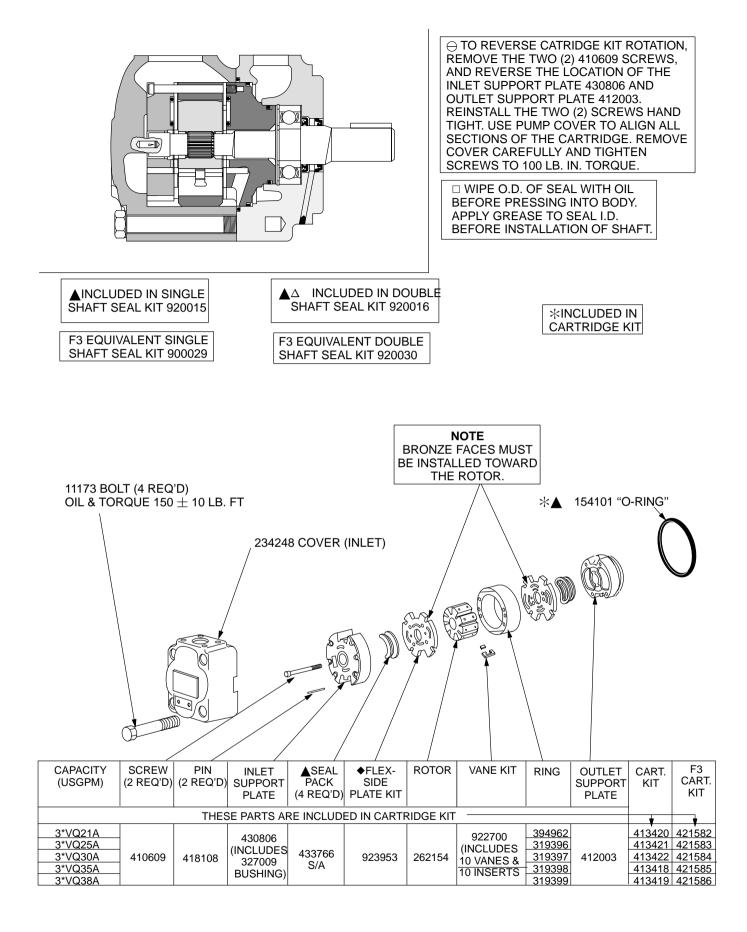
Vane Pumps

Vane Type Single Pump

35VQ**A-86* - 20(L) 36VQ**A-86 - 20(L)



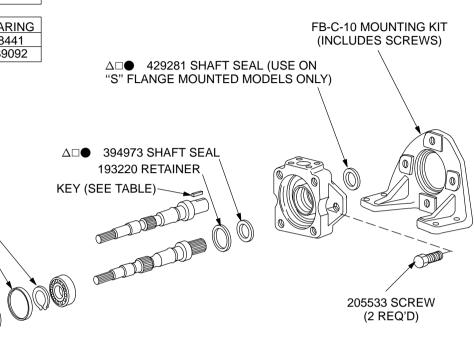




○ ASSEMBLE SEAL WITH SPRING LOADED SEALING MEMBER TOWARD BEARING.

● ASSEMBLE SEAL FLUSH WITH PILOT FACE WITH SPRING LOADED SEALING MEMBER FACING INWARD AS SHOWN.

MODEL	TYPE DRIVE	BEARING
35V-	DIRECT-	38441
36V-	INDIRECT-	239092



119982 RETAINING RING

193144 SPIROLOX RING

★▲ 416974 RING SEALING (ASSEMBLY NOTE: INSTALL IN BODY BEFORE INSTALLATION

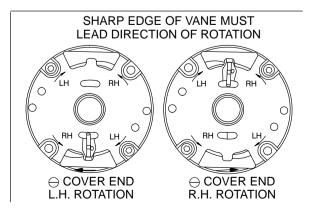
OF CARTRIDGE KIT.)

* 588508 BACK-UP RING

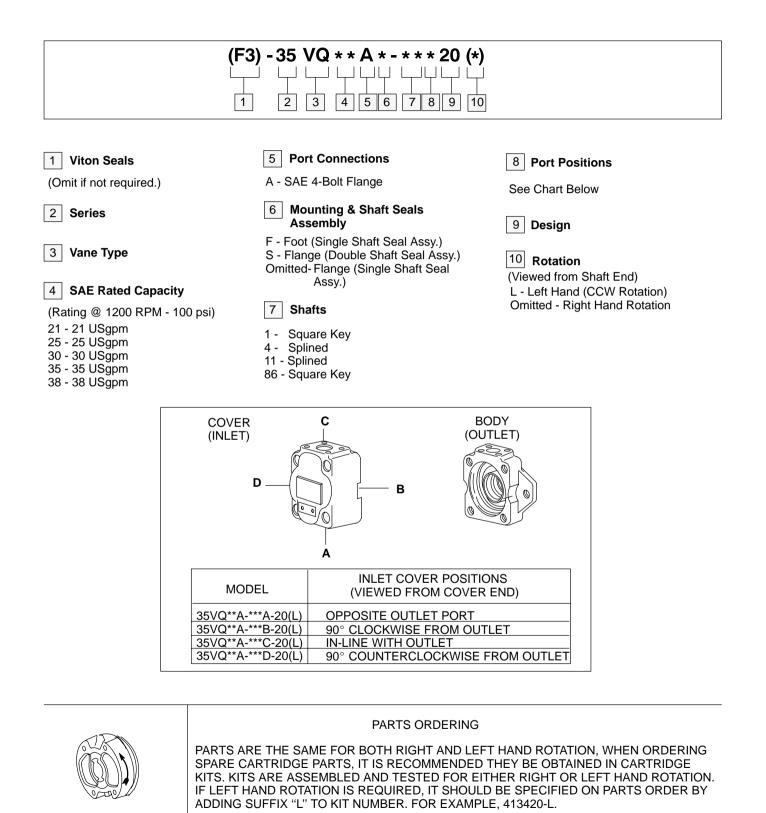
* 154084 "O" RING

ſ							1
	SHAFTS				KEY	TYPE	
	SINGLE SEAL DOUBLE S MODELS MODEL		-				
	SHAFT NO.	PART NO.	SHAFT	PART NO.			
	1	233624			88678	STRAIGHT - STANDARD	
	4	247803				SPLINE - 14 TOOTH	
	11	242287				SPLINE - 14 TOOTH	
[86	392669			393536	STRAIGHT - HEAVY DUTY	

◆ NOTE WHEN ORDERED INDIVIDUALLY, FLEX SIDE PLATE KIT INCLUDES (4) F3 SEAL PACK SUB ASSY'S.



Model Code



For satisfactory service life of these components, use full flow filtration to provide fluid which meets ISO cleanliness code 16/13 or cleaner. Selections from pressure, return, and in-line filter series are recommended.