Service Data

Vickers®

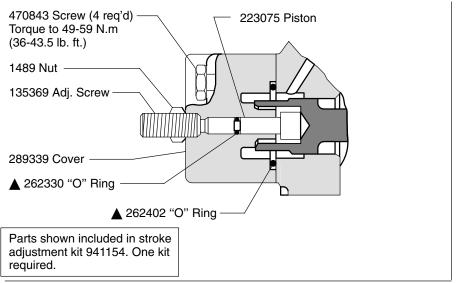
Directional Controls

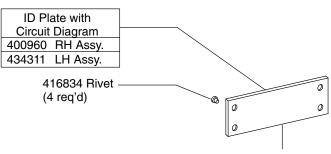


Pilot Operated Directional Control Valves

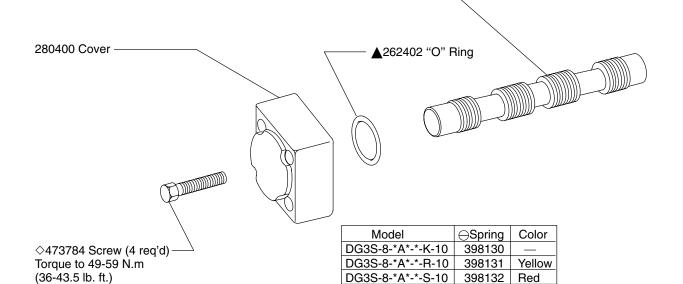
DG3S-8-*A*-*-*-10

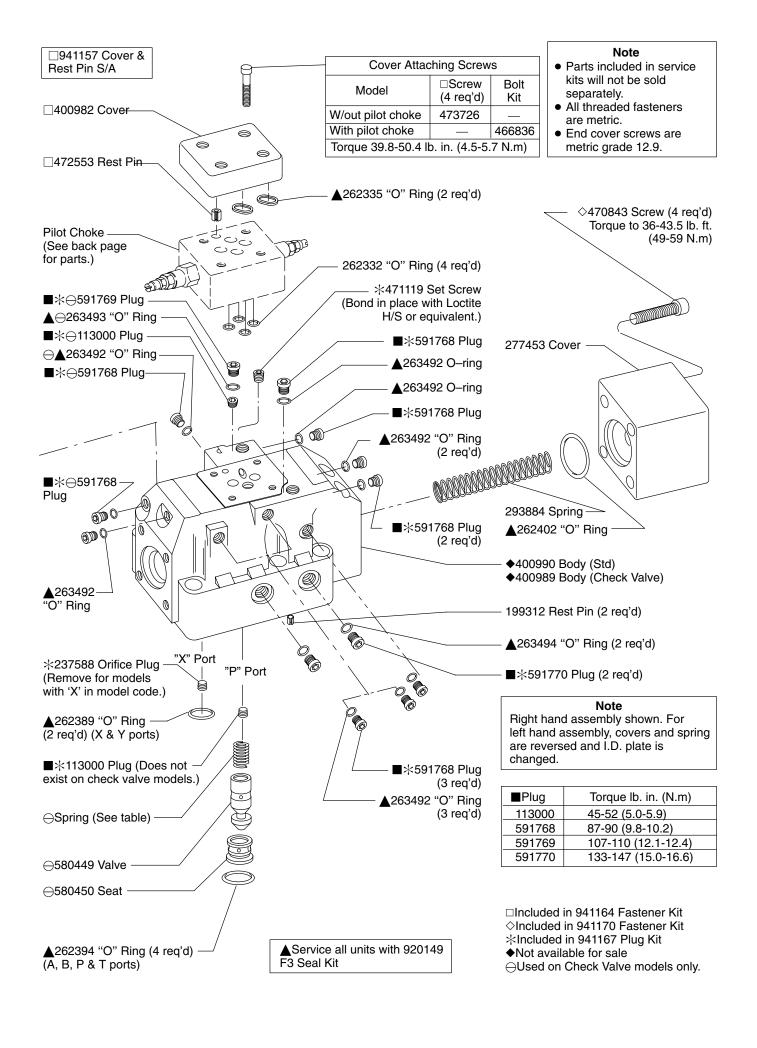






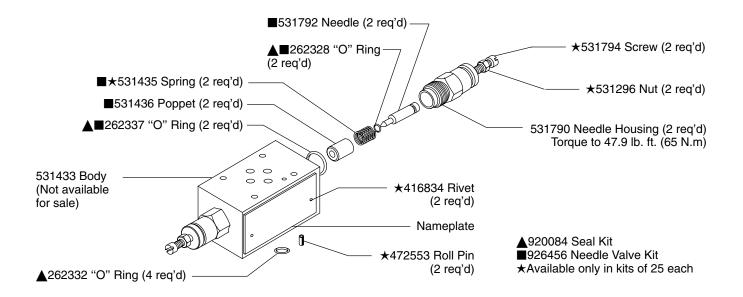
Model	Spool
DG3S-8-0A*-*-*-10	363495
DG3S-8-2A*-*-10	276624
DG3S-8-6A*-*-10	363498
DG3S-8-9A*-*-10	363500
DG3S-8-33A*-*-*-10	363501



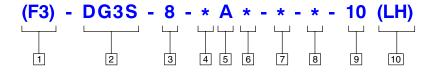


Pilot Choke

DGMFN-3-Y-A2W-B2W-21



Model Code



- 1 Seals
- F3 Special seals for mineral oil or fire resistant fluid
- 2 Model Series
- **DG3S** Directional control valve, subplate mounted, pilot operated, 210 bar (3000 psi)
- 3 Size
- 8 CETOP 8
- 4 Spool Types

- 5 Spring Offset
- 6 Response
- X Fast response (Omit for standard models.)
- Spool Control Modification

(Omit when not required.)

- 2 Pilot choke adjustments
- 7 Stroke adjustment Cylinder 'A' end only (RH)
- 8 Stroke adjustment Cylinder 'B' end only (LH)
- 2-7 If both are required
- 2-8 If both are required

8 Check Valve in Pressure Port

(Omit when not required.)

- **K** 5 PSI (0.35 bar)
- **R** 50 PSI (3.45 bar)
- S 75 PSI (5.20 bar)
- 9 Design

10 LH Assembly Offset to 'B'

(Omit for RH assembly offset to 'A'.)

For satisfactory service life of these components, use full flow filtration to provide fluid which meets ISO cleanliness code 16/13 or cleaner. Selections from pressure, return, and in-line filter series are recommended.