Vickers®

Service Data

Directional Controls



Pilot Operated Directional Control Valves

(F3)-DG3S-8-*C*-*-*-10 Spring Centered

(F3)-DG3S-8-**-*-10 No Spring



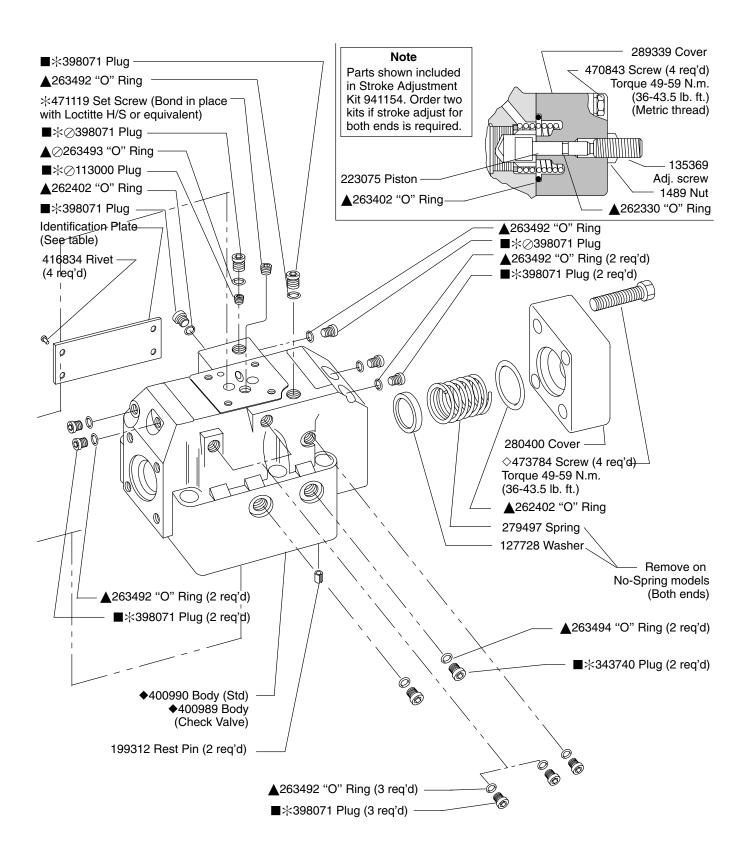
| | | <u> </u> | | | | | |
|--|------------------|-------------------------|---------------------|---|----------------|---------------------|----|
| | | I.D. Plate with | | Cover Attaching Screws | | s O | |
| Model | Spool | Circuit D | | Model | Fastener | Bolt Kit | |
| DG3S-8-0(C)*-*-*-10 | 363495 | Spring Center 400976 | No Spring 400975 | Without Pilot Choke | Kit | | |
| DG3S-8-0(C)10 DG3S-8-1 C*-*-*-10 | 276623 | 400976 | 400975 | With Pilot Choke | □941164 | 400000 | |
| DG3S-8-1 C 10 | 363496 | 400977 | 400975 | Willi Filot Choke | | 466836 | |
| DG3S-8-3 C*-*-*-10 | 276625 | | 400975 | Kits include | (4) screws | | |
| DG3S-8-3 C 10 | 276626 | 400979 | - | Torque to 4.5-5.7 N.r | | .4 lb. in.) | |
| DG3S-8-6(C)*-*-*-10 | 363498 | 400980 400981 | 400075 | | | | |
| DG3S-8-8 C*-*-*-10 | 363499 | 400981 | 400975 | | | | |
| DG3S-8-9(C)*-*-*-10 | 363500 | 400980 | 400975 | | \subset | | |
| DG3S-8-31 C*-*-*-10 | | 580475 | 400973 | | (` | | |
| DG3S-8-33 C*-*-*-10 | 363501 | 400981 | _ | 041157 Cause | | | |
| <u> </u> | 300001 | +00301 | | 941157 Cover — & Rollpin S/A | | | |
| Note | | | | & Holipin O/A | | | |
| Assemble type '1' and | d '3' snools w | /ith | | | | | |
| narrow center land to | | | | | | / | |
| of valve. "A" end of va | | | | ▲262335 "O" Ring — | | | |
| as being closest to cylinder port A. | | | (2 req'd) | | | | |
| Type '31' spools are i | | | | Pilot Choke (See — | | Kecco / | M |
| verse of type '3', with land toward "B" end of | narrow cente | er | | back page for parts) | | | |
| | or varve. | | | , , , | ~ | | |
| Spool (See table) — | | | | | 90D) | | |
| Remove on No-Spring | g models — | | | 262332 "O" Ring - | | | |
| (Both ends of valve) | | | | (4 req'd) (Ref.) | | | |
| ▲262402 "O" Ring — | | | | 472553 Roll pin – | | | |
| 280400 Cover | | | | | | | |
| 200400 Gover | / | | | | | W - | |
| | | \ \ | \ | | | | |
| | | \ | | | | | |
| | | | | | | | |
| | | | | | | | |
| | _ | \ ' | \ | |))— <i>سسس</i> | | |
| | | , | | | | | |
| | | | | | | | |
| | | | | | | | |
| | 1 | | | | | | |
| | 1 | | | 127728 Washer | | | |
| | | | | — 279497 Spring | | | |
| | | | | | | | |
| | | | | check valve models) | | | |
| | | | | • | | | |
| | | | | :237588 Orifice Plug — (For low shock mod- | | | |
| | | | , | els with "X" omitted | / | | |
| | | | | from model code) | | | |
| | | | ▲26233 | 9 "O" Ring (2 req'd) - | | | |
| | 34 Screw (4 re | | _ | (X & Y ports) | | | |
| Ţ | orque 49-59 | | | 00 | | | |
| | (36-43.5 lb | o. ft.) | (| | / | | |
| | | | | ⊘580449 Valve - | / / | | |
| ■ Plug torques (o | iled) | | | ⊘580450 Seat - | /_ | | |
| I I IUU I · · I | Torque | | ▲26349 | 4 "O" Ring (4 req'd) – | | | |
| | (lb. in.) | _ | | (A, B, P &T ports) | | | |
| | 15-52 | | No | | | | |
| | 37-90 107-110 | | | included in service | | | |
| | 107-110 | | | old separately. | Мо | | or |
| 0.01-U.C1 U1118C | 133-147 | • A | II threaded fa | steners are metric. | DG3S-8-*(0 | C)*-*-K-10 398130 — | |

© Eaton Hydraulics, Incorporated 2000 All Rights Reserved

- All threaded fasteners are metric.
- End cover screws are metric

grade 12.9.

| Model | ⊘Spring | Color |
|---------------------|---------|--------|
| DG3S-8-*(C)*-*-K-10 | 398130 | _ |
| DG3S-8-*(C)*-*-R-10 | 398131 | Yellow |
| DG3S-8-*(C)*-*-S-10 | 398132 | Red |

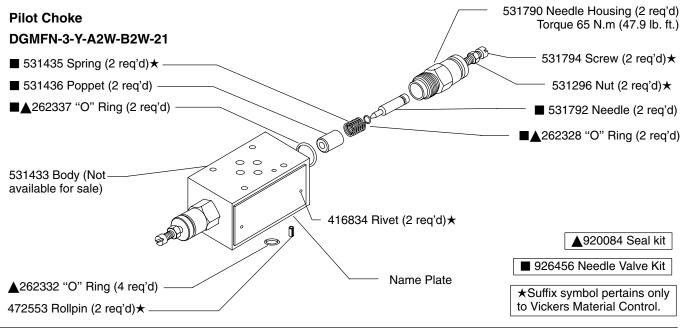


▲Included in F3 Seal Kit 920149

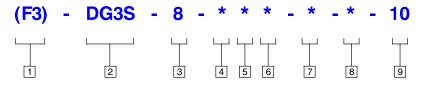
◇Included in Fastener Kit 941165 *Included in Plug Kit 941167

◆Not available for sale

⊘Used on Check Valve models only



Model Code



- Seal Material
- **F3** Special seals for mineral oil or fire resistant fluid
- 2 Model Series
- **DG3S** Directional valve, subplate mounted, pilot operated, rated pressure 210 bar (3000 psi)
- 3 Interface
- 8 CETOP 8

- 4 Spool Type
- 5 Spring Centered "C"

(Omit for no-spring models)

6 Fast Response "X"

(Omit for standard models)

7 Spool Control Modification

(Omit when not required)

- 1 Stroke adjustments
- 2 Pilot choke adjustments
- 3 Pilot choke & stroke adjustments
- 7 Stroke adjustment, cylinder "A" end only
- 8 Stroke adjustment, cyliner "B" end only

8 Check Valve in Pressure Port

(Omit when not required)

- **K** 0,35 bar (5 psi)
- R 3,45 bar (50 psi)
- **S** 5,20 bar (75 psi)
- 9 Design