# **Vickers**®

### Service Data

# **Directional Controls**

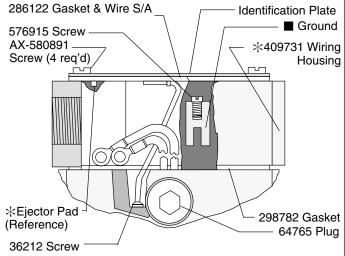


## **Directional Valves Electrical Accessories**

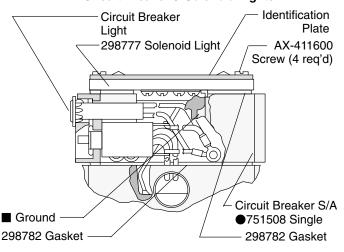
# Single Solenoid Model: DF or DG\*S\*B - Circuit Breaker Circuit Breaker Light 286122 Gasket & Wire S/A 3X-580891 Screw (4 req'd) 4 req'd) Circuit Breaker S/A 751508 Single

Available on Spring Offset Models only

### ▲942332 - Single/Double Solenoid Model: DF or DG\*S\*W-Wiring Housing

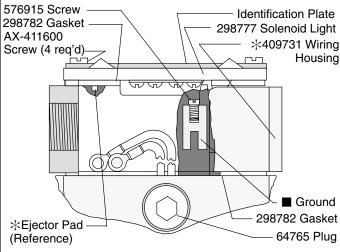


Single Solenoid
Double Solenoid requires "LWB"
Model: DF or DG\*S\*LB
Circuit Breaker & Solenoid Lights



Available on Spring Offest only

### ▲942335 - Single/Double Solenoid Model: DF or DG\*S\*LW-Solenoid Lights & Wiring Housing



- ●Assemble with circuit breaker and light over solenoid.
- Electrical circuit diagram is shown on underside of identification plate.

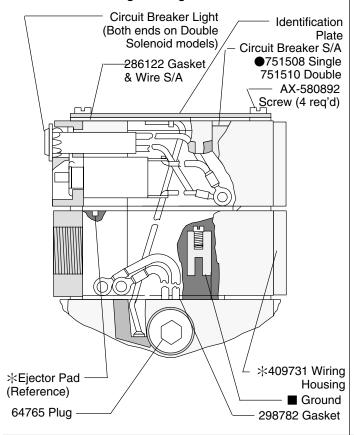
### Note

Circuit breaker option is not available with wet armature solenoid valves.

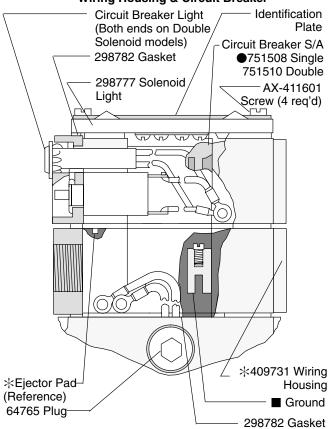
- Ground provided for #8 self-tapping screw for customer convenience. The housings may be connected together and grounded on the DG-01 body.
- ▲ Service kits include all parts as shown.



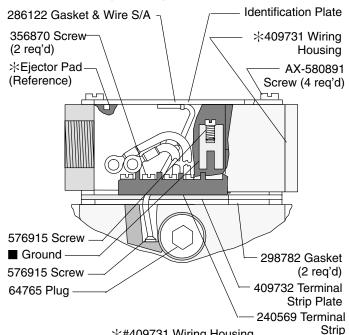
### Single Solenoid/Double Solenoid Model: DF or DG\*S\*B -Wiring Housing & Circuit Breaker



### Single Solenoid/Double Solenoid Model: DF or DG\*S\*LWB - Solenoid Light Wiring Housing & Circuit Breaker



### Single/Double Solenoid Model: DF or DG\*S\*WT-Wiring Housing & Terminal Strip



\*#409731 Wiring Housing

Assemble housing with ejector pads ip and with electrical conduit connection over solenoid "B". (Solenoids "A" and "B" are identified on units by diagram plate on side of pilot valve. For type "4" and "8" spools conduit connection location on end of "W" wiring housing is reversed).

### For type "4" and "8" spools conduit connec end of "W" wiring housing is reversed). © Eaton Hydraulics, Incorporated 2000 All Rights Reserved

# Single/Double Solenoid Model: DF or DG\*S\*WTB- Terminal Strip Wiring Housing & Circuit Breaker

