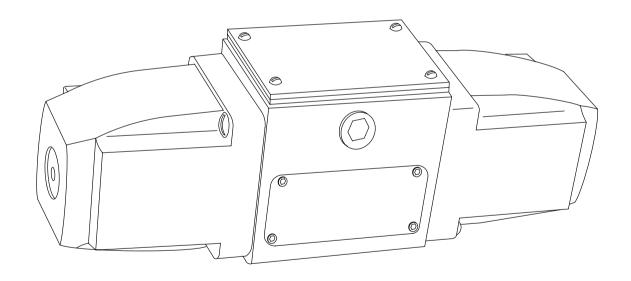
## **Vickers**®

## **Directional Valves**

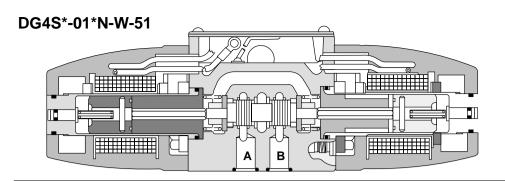


# Wet Armature, Solenoid Operated, Directional Valves

DG4S\*-01\*N-W(3)-\*-51







Model	Spool	Diagram Plate	Spool Kit
DG4S2-012N-W-*-51	463393	577485	940702
DG4S2-010N-W-*-51	587970	577486	940706
DG4S2-012N-W-*-51	587971		940707
DG4S2-016N-W-*-51	587972		940708
DG4S2-017N-W-*-51	587973		940709
DG4S2-0133N-W-*-51	587974		940710
DG4S2-010N-W-*-51 DG4S2-012N-W-*-51 DG4S2-016N-W-*-51 DG4S2-017N-W-*-51	587970 587971 587972 587973		940706 940707 940708 940709

Spool kit includes spool, diagram plate, seal kit and parts prefixed with a closed square symbol (■).

Coil	Core Tube S/A		
Туре	"W" Non- Serviceable	⊖"W3" Non- Serviceable	
AC	587259	941034	
DC	·	941035	
⊖ Included in serviceable (W3) Core Tube Subassembly.			

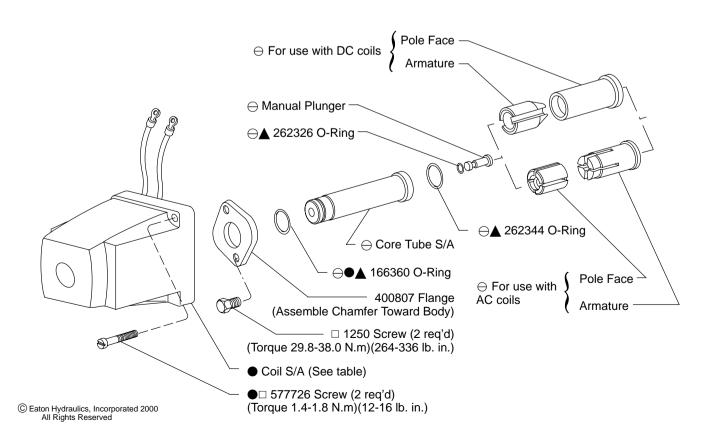
#### Note

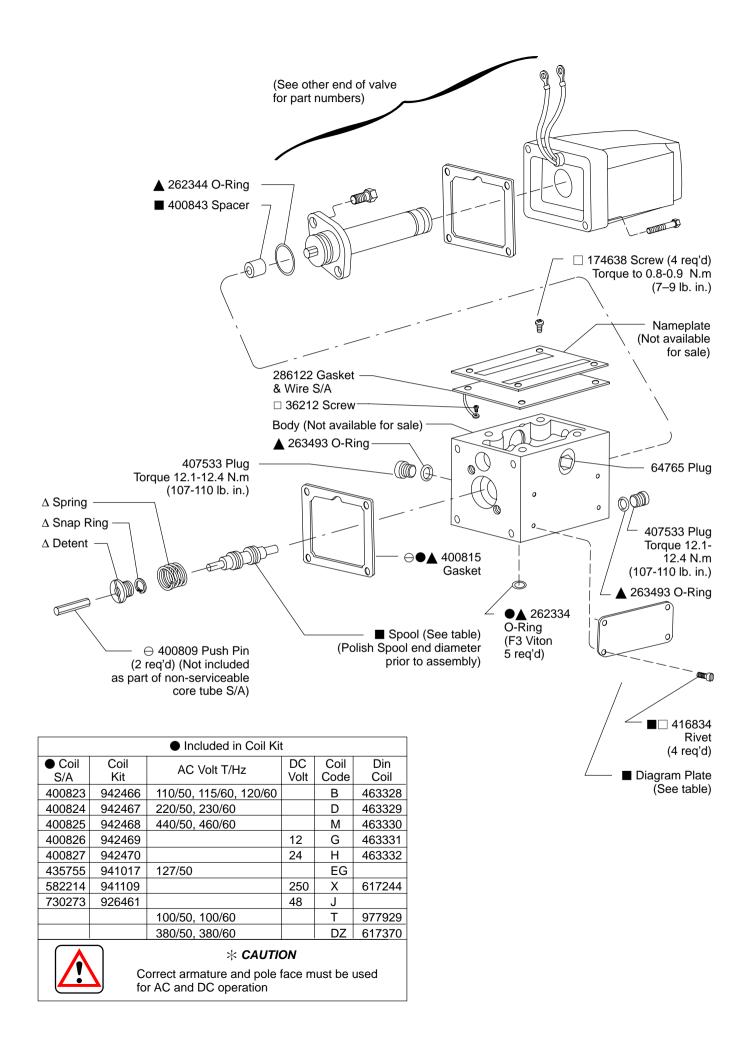
Part numbers prefixed with a symbol are available only as service kits.

#### ▲ Service all units W/F3 Seal Kit 920109

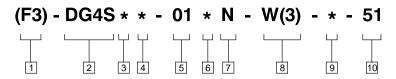
□ Included in Fastener Kit 942465

Δ Included in 941016 Detent Kit





### **Model Code**

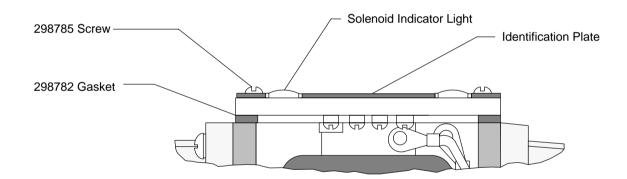


- 1 Seal Material
- **F3** Seals for mineral oil and fire resistant fluids
- 2 Model Series
- **DG3S4** Directional valve, subplate or manifold mounted, solenoid operated, sliding spool
- 3 Flow Direction
- 2 way
- **4** way

- 4 Solenoid Indicator Lights
- L Light Omitted - None
- 5 Series
- 6 Spool Type
- 7 N Detented

- **8** Wet Armature Type
- **W** Non-serviceable core tube S/A **W3** Serviceable core tube S/A
- 9 Coil Identification Letter
- 10 Design

#### For models with Solenoid Indicator Lights



Solenoid Indicator Light Kit (Includes all parts indentified)			
Voltage Range	Kit		
100 thru 127	941615		
192 thru 233	941617		

#### Note

Refer to parts drawing I-3487-S for models with plug-in feature.