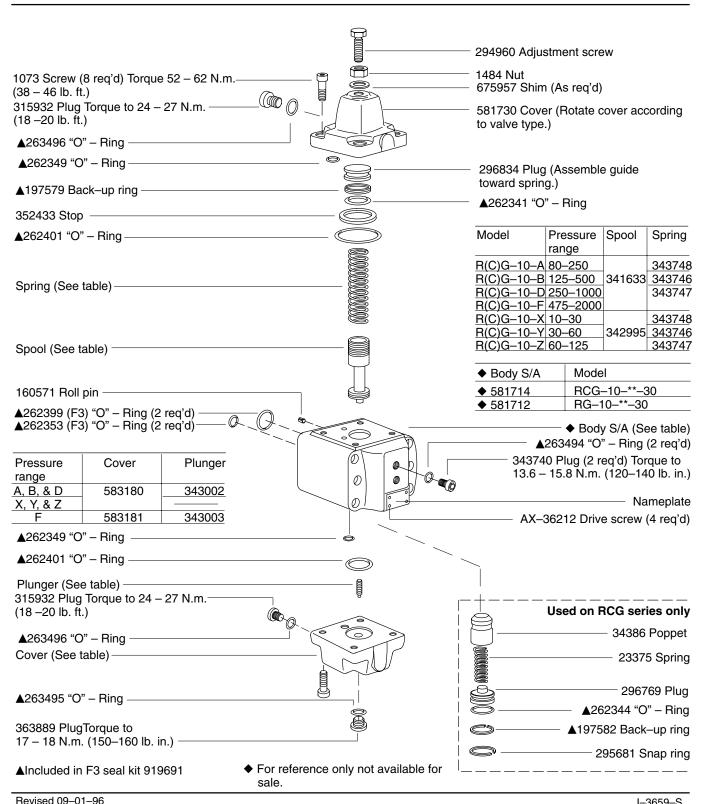
Vickers®

Pressure Relief

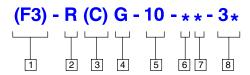
Pressure Control Valves



(F3)R(C)G-10-**-30 Series



Model Code



1 Special seals

(Omit on STD. models.)

2 Pressure control valve

3 Check valve option

C - With integral check valve (Reverse free flow) Omitted - Without check valve

4 Mounting

Manifold or Subplate

5 Nominal valve size

 $10 - 1^{1}/_{4}$

6 Pressure range

A - 80 - 250 PSI **B** - 125 - 500 PSI **D** - 250 - 1000 PSI F - 475 - 2000 PSI

X - 10 - 30 PSI

Y – 30 – 60 PSI **Z** – 60 – 125 PSI

Valve types

(Inset views at bottom of page show cover positions for the (4) valve types.)

8 Design

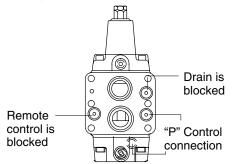
Typical model number RCG-10-D4-30

Note

Assemble covers as shown to obtain valve action desired.

Type 1

RG series - Back pressure valve. RCG series - Counterbalance valve. Directly controlled internal drain

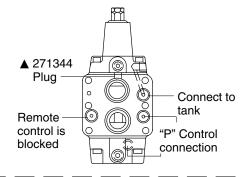


Note

Assemble covers as shown to obtain valve action desired.

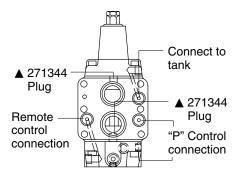
Type 2

RG or RCG series - Sequence valves. Directly controlled external drain



Type 3

RG or RCG series - Sequence valves. Remotely controlled external drain



Type 4

RG series - Unloading valve. RCG series - Counterbalance valve. Remotely controlled internal drain

