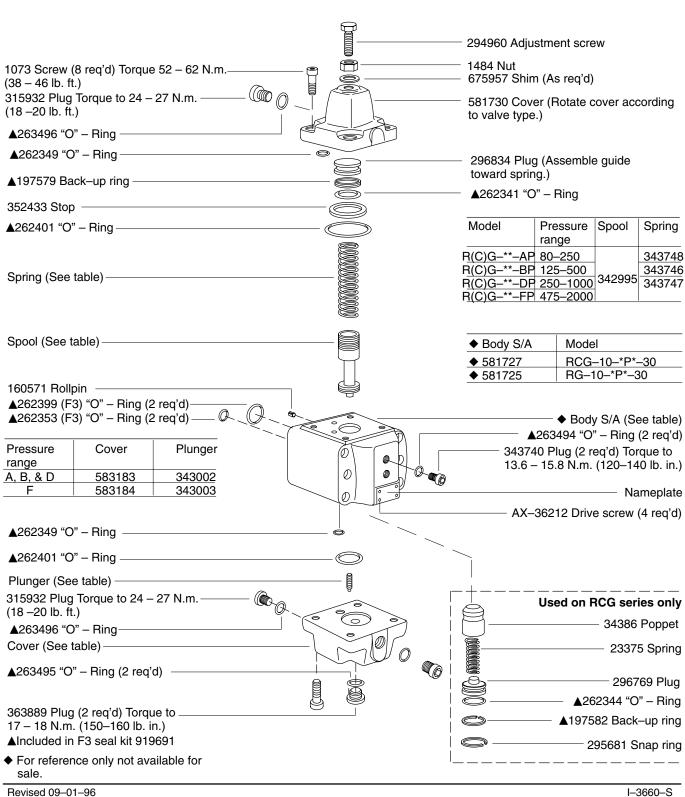
Service Data

Pressure Relief

Pressure Control Valves

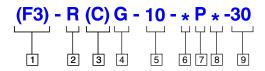
R(C)G-10-*P*-30 Series







Model Code



1 Special seals

5 Nominal valve size

Valve types

Typical model number

RCG-10-DP4-30

(Omit on STD. models.)

 $10 - 1^{1/4}$

(Inset views at bottom of page show cover positions for the (4) valve types.)

2 Pressure control valve

6 Pressure range A - 80 - 250 PSI

8 Design

3 Check valve option

Manifold or Subplate

C - With integral check valve (Reverse free flow)

Omitted - Without check valve

B - 125 - 500 PSI

D - 250 - 1000 PSI F - 475 - 2000 PSI

Auxiliary remote pressure

control connection

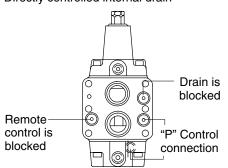
Assemble covers as shown to obtain valve action desired.

Note Assemble covers as shown to obtain valve action desired.

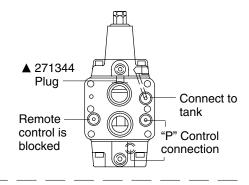
Type 1

4 Mounting

RG series - Back pressure valve. RCG series - Counterbalance valve. Directly controlled internal drain

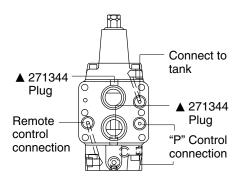


RG or RCG series - Sequence valves. Directly controlled external drain



Type 3

RG or RCG series - Sequence valves. Remotely controlled external drain



Type 4

RG series - Unloading valve. RCG series - Counterbalance valve. Remotely controlled internal drain

